

# PS7901D-1A

-NEPOC Series- (OCMOS FET) 4-PIN SMALL FLAT-LEAD, LOW OUTPUT CAPACITANCE (0.75 pF) 1-ch Optical Coupled MOS FET R08DS0034EJ0001 Rev.0.01 Feb 17, 2011

### DESCRIPTION

The PS7901D-1A is a low output capacitance solid state relay containing a GaAs LED on the light emitting side (input side) and MOS FETs on the output side.

A small flat-lead package has been provided which realizes a reduction in mounting area of about 50% compared with the PS78xx series.

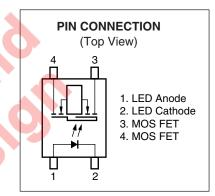
It is suitable for high-frequency signal control, due to its low  $C \times R$ , low output capacitance, and low off-state leakage current.

### FEATURES

- Small flat-lead package  $(2.5 (L) \times 2.3 (W) \times 2.9 (H) mm)$
- Low output capacitance ( $C_{out} = 0.75 \text{ pF TYP.}$ )
- Low  $C \times R$  ( $C \times R = 9 \text{ pF} \cdot \Omega$ )
- 1 channel type (1 a output)
- Designed for AC/DC switching line changer
- Low offset voltage
- Embossed tape product : PS7901D-1A-F3 : 3 500 pcs/reel
- Pb-Free product

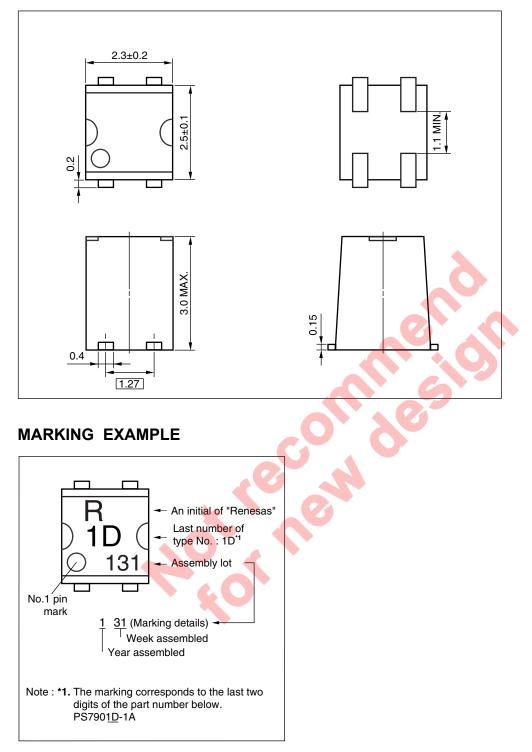
### APPLICATIONS

• Measurement equipment





### PACKAGE DIMENSIONS (UNIT: mm)





### ABSOLUTE MAXIMUM RATINGS (T<sub>A</sub> = 25°C, unless otherwise specified)

	Parameter	Symbol	Ratings	Unit
Diode	Forward Current (DC)	I <sub>F</sub>	50	mA
	Reverse Voltage	V <sub>R</sub>	5.0	V
	Power Dissipation	PD	50	mW
	Peak Forward Current <sup>*1</sup>	I <sub>FP</sub>	1	A
MOS FET	Break Down Voltage	VL	40	V
	Continuous Load Current	١L	120	mA
	Pulse Load Current *2 (AC/DC Connection)	I <sub>LP</sub>	200	mA
	Power Dissipation *2	PD	250	mW
Isolation Voltage *3		BV	500	Vr.m.s.
Total Power Dissipation		Pτ	300	mW
Operating Ambient Temperature		T <sub>A</sub>	-40 to +85	°C
Storage Temperature		T <sub>stg</sub>	-40 to +100	°C

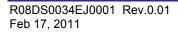
Notes: **\*1**. PW = 100  $\mu$ s, Duty Cycle = 1%

\*2. PW = 100 ms, 1 shot

\*3. AC voltage for 1 minute at  $T_A = 25^{\circ}$ C, RH = 60% between input and output. Pins 1-2 shorted together, 3-4 shorted together.

### **RECOMMENDED OPERATING CONDITIONS (T<sub>A</sub> = 25^{\circ}C)**

Parameter	Symbol	MIN.	TYP.	MAX.	Unit
LED Operating Current	I <sub>F</sub>	4.5	5	20	mA
LED Off Current	IF	0.1			mA

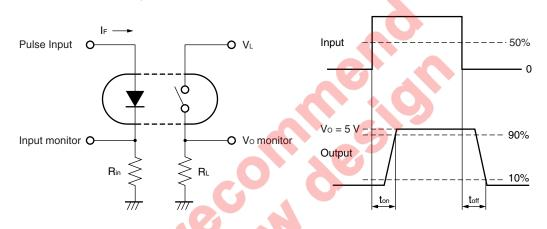




## ELECTRICAL CHARACTERISTICS ( $T_A = 25^{\circ}C$ )

Parameter		Symbol	Conditions	MIN.	TYP.	MAX.	Unit
Diode	Forward Voltage	V <sub>F</sub>	I <sub>F</sub> = 5 mA		1.1	1.4	V
	Reverse Current	I <sub>R</sub>	V <sub>R</sub> = 5 V			5.0	μA
MOS FET	Off-state Leakage Current 1	I <sub>Loff 1</sub>	V <sub>L</sub> = 35 V		0.03	0.3	nA
	Off-state Leakage Current 2	I <sub>Loff 2</sub>	V <sub>L</sub> = 40 V		0.1	1.0	
	Output Capacitance	Cout	V <sub>L</sub> = 0 V, f = 1 MHz , t < 1 s		0.75	1.05	pF
Coupled	LED On-state Current	I <sub>Fon</sub>	I <sub>L</sub> = 120 mA			4.0	mA
	On-state Resistance 1	R <sub>on 1</sub>	I <sub>F</sub> = 5 mA, I <sub>L</sub> = 10 mA	9	12	16	Ω
	On-state Resistance 2	R <sub>on 2</sub>	I <sub>F</sub> = 5 mA, I <sub>L</sub> = 120 mA	9	12	16	
	Turn-on Time <sup>*1, 2</sup>	t <sub>on</sub>	$I_F = 5 \text{ mA}, V_O = 5 \text{ V},$		0.04	0.5	ms
	Turn-off Time <sup>*1, 2</sup>	t <sub>off</sub>	$R_L$ = 500 $\Omega$ , PW $\ge$ 1 ms		0.1	0.5	
	Isolation Resistance	R <sub>I-0</sub>	$V_{I-O} = 0.5 \text{ kV}_{DC}$	10 <sup>9</sup>			Ω
	Isolation Capacitance	C <sub>I-O</sub>	V = 0 V, f = 1 MHz		0.3		pF

Notes: \*1. Test Circuit for Switching Time



\*2. The turn-on time and turn-off time are specified as input-pulse width ≥ 1 ms.
 Be aware that when the device operates with an input-pulse width less than 10 ms, the turn-on time and turn-off time will increase.

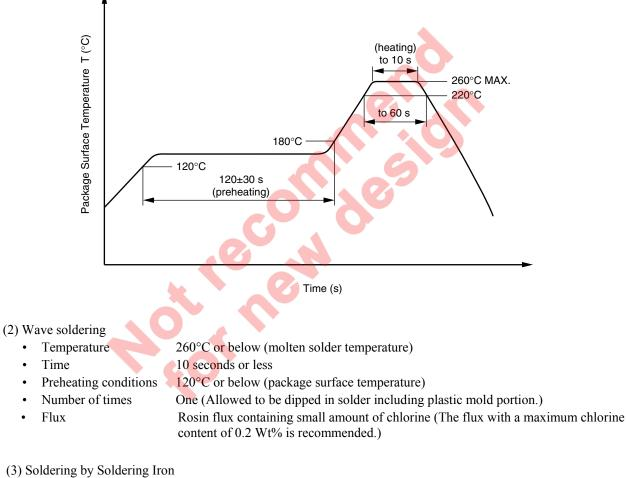


### NOTES ON HANDLING

- 1. Recommended soldering conditions
  - (1) Infrared reflow soldering
    - Peak reflow temperature
    - Time of peak reflow temperature
    - Time of temperature higher than 220°C
    - Time to preheat temperature from 120 to 180°C
    - Number of reflows
    - Flux

#### 260°C or below (package surface temperature) 10 seconds or less 60 seconds or less 120±30 s Three Rosin flux containing small amount of chlorine (The flux with a maximum chlorine content of 0.2 Wt% is recommended.)

#### Recommended Temperature Profile of Infrared Reflow



#### Peak Temperature (lead part temperature) 350°C or below

- Time (each pins) 3 seconds or less
- Flux

- Rosin flux containing small amount of chlorine (The flux with a maximum chlorine content of 0.2 Wt% is recommended.)
- (a) Soldering of leads should be made at the point 1.5 to 2.0 mm from the root of the lead
- (b) Please be sure that the temperature of the package would not be heated over 100°C

#### (4) Cautions

 Fluxes Avoid removing the residual flux with freon-based and chlorine-based cleaning solvent.



### **USAGE CAUTIONS**

- 1. Protect against static electricity when handling.
- 2. Avoid storage at a high temperature and high humidity.





Caution GaAs Products	This product uses gallium arsenide (GaAs). GaAs vapor and powder are hazardous to human health if inhaled or ingested, so please observe the following points.
	• Follow related laws and ordinances when disposing of the product. If there are no applicable laws and/or ordinances, dispose of the product as recommended below.
	<ol> <li>Commission a disposal company able to (with a license to) collect, transport and dispose of materials that contain arsenic and other such industrial waste materials.</li> </ol>
	<ol><li>Exclude the product from general industrial waste and household garbage, and ensure that the product is controlled (as industrial waste subject to special control) up until final disposal.</li></ol>
	• Do not burn, destroy, cut, crush, or chemically dissolve the product.
	• Do not lick the product or in any way allow it to enter the mouth.





Revision	History
1.0010101	

### PS7901D-1A Preliminary Data Sheet

		Description		
Rev.	Date	Page	Summary	
0.01	Feb 17, 2011	-	First edition issued	



#### Notice

- All information included in this document is current as of the date this document is issued. Such information, however, is subject to change without any prior notice. Before purchasing or using any Renesas Electronics products listed herein, please confirm the latest product information with a Renesas Electronics sales office. Also, please pay regular and careful attention to additional and different information to be disclosed by Renesas Electronics such as that disclosed through our website.
- Renesas Electronics does not assume any liability for infringement of patents, copyrights, or other intellectual property rights of third parties by or arising from the use of Renesas Electronics products or technical information described in this document. No license, express, implied or otherwise, is granted hereby under any patents, copyrights or other intellectual property rights of Renesas Electronics or others.
- 3. You should not alter, modify, copy, or otherwise misappropriate any Renesas Electronics product, whether in whole or in part.
- 4. Descriptions of circuits, software and other related information in this document are provided only to illustrate the operation of semiconductor products and application examples. You are fully responsible for the incorporation of these circuits, software, and information in the design of your equipment. Renesas Electronics assumes no responsibility for any losses incurred by you or third parties arising from the use of these circuits, software, or information.
- 5. When exporting the products or technology described in this document, you should comply with the applicable export control laws and regulations and follow the procedures required by such laws and regulations. You should not use Renease Electronics products or the technology described in this document for any purpose relating to military applications or use by the military, including but not limited to the development of weapons of mass destruction. Renease Electronics products and technology may not be used for or incorporated into any products or systems whose manufacture, use, or sale is prohibited under any applicable domestic or foreign laws or regulations.
- 6. Renesas Electronics has used reasonable care in preparing the information included in this document, but Renesas Electronics does not warrant that such information is error free. Renesas Electronics assumes no liability whatsoever for any damages incurred by you resulting from errors in or omissions from the information included herein.
- 7. Renesas Electronics products are classified according to the following three quality grades: "Standard", "High Quality", and "Specific". The recommended applications for each Renesas Electronics product depends on the product's quality grade, as indicated below. You must check the quality grade of each Renesas Electronics product before using it in a particular application. You may not use any Renesas Electronics product for any application categorized as "Specific" without the prior written consent of Renesas Electronics. Further, you may not use any Renesas Electronics product for any application for which it is not intended without the prior written consent of Renesas Electronics and use any Renesas Electronics product for any application arising from the use of any Renesas Electronics product for an application categorized as "Specific" or for which the product is not intended where you have failed to obtain the prior written consent of Renesas Electronics. The quality grade of each Renesas Electronics product for any application categorized as "Specific" or for which the product is not intended where you have failed to obtain the prior written consent of Renesas Electronics. The quality grade of each Renesas Electronics product is expressly specified in a Renesas Electronics data sheets or data books, etc.
  - "Standard": Computers; office equipment; communications equipment; test and measurement equipment; audio and visual equipment; home electronic appliances; machine tools personal electronic equipment; and industrial robots.
  - "High Quality": Transportation equipment (automobiles, trains, ships, etc.); traffic control systems; anti-disaster systems; anti-crime systems; safety equipment; and medical equipment not specifically designed for life support.
  - "Specific": Aircraft; aerospace equipment; submersible repeaters; nuclear reactor control systems; medical equipment or systems for life support (e.g. artificial life support devices or systems), surgical implantations, or healthcare intervention (e.g. excision, etc.), and any other applications or purposes that pose a direct threat to human life.
- 8. You should use the Renesas Electronics products described in this document within the range specified by Renesas Electronics, especially with respect to the maximum rating, operating supply voltage range, movement power voltage range, heat radiation characteristics, installation and other product characteristics. Renesas Electronics shall have no liability for malfunctions or damages arising out of the use of Renesas Electronics products beyond such specified ranges.
- 9. Although Renesas Electronics endeavors to improve the quality and reliability of its products, semiconductor products have specific characteristics such as the occurrence of failure at a certain rate and malfunctions under certain use conditions. Further, Renesas Electronics products are not subject to radiation resistance design. Please be sure to implement safety measures to guard them against the possibility of physical injury, and injury or damage caused by fire in the event of the failure of a Renesas Electronics product, such as afety design for hardware and software including but not limited to redundancy, fire control and malfunction prevention, appropriate treatment for aging degradation or any other appropriate measures. Because the evaluation of microcomputer software alone is very difficult, please evaluate the safety of the final products or system manufactured by you.
- 10. Please contact a Renesas Electronics sales office for details as to environmental matters such as the environmental compatibility of each Renesas Electronics product. Please use Renesas Electronics products in compliance with all applicable laws and regulations that regulate the inclusion or use of controlled substances, including without limitation, the EU RoHS Directive. Renesas Electronics assumes no liability for damages or losses occurring as a result of your noncompliance with applicable laws and regulations.
- 11. This document may not be reproduced or duplicated, in any form, in whole or in part, without prior written consent of Renesas Electronics.
- 12. Please contact a Renesas Electronics sales office if you have any questions regarding the information contained in this document or Renesas Electronics products, or if you have any other inquiries.
- (Note 1) "Renesas Electronics" as used in this document means Renesas Electronics Corporation and also includes its majority-owned subsidiaries.
- (Note 2) "Renesas Electronics product(s)" means any product developed or manufactured by or for Renesas Electronics.
- (note 2) heresas Electronics production means any product developed of manufactured by or for heresas Electronics.

Refer to "http://www.renesas.com/" for the latest and detailed information.



SALES OFFICES

#### **Renesas Electronics Corporation**

http://www.renesas.com

Renesas Electronics America Inc. 2880 Scott Boulevard Santa Clara, CA 95050-2554, U.S.A. Tel: +1-108-588-000, Fax: +14-08-588-6130 Renesas Electronics Canada Limited 1011 Nicholson Road, Newmarket, Ontario L3Y 9C3, Canada Tel: +1-905-698-5441, Fax: +19-005-698-3220 Renesas Electronics Europe Limited Dukes Meadow, Millboard Road, Boume End, Buckinghamshire, SL8 5FH, U.K Tel: +44-1628-585-100, Fax: +44-1628-585-900 Renesas Electronics Europe GmbH Arcadiastrasse 10, 40472 Disseldorf, Germany Tel: +49-211-65030, Fax: +44-1628-585-900 Renesas Electronics (China) Co., Ltd. 7th Floor, Quantum Plaza, No.27 Zhi/ChunLu Haidian District, Beijing 100083, P.R.China Tel: +48-10-2825-1155, Fax: +86-10-828-7679 Renesas Electronics (Shanghai) Co., Ltd. 7th Floor, Quantum Plaza, No.27 Zhi/ChunLu Haidian District, Shanghai 200120, China Tel: +48-10-2825-1155, Fax: +86-10-887-7858 / -7898 Renesas Electronics Hong Kong Limited Duit 104, 206, ZAIA Center, No.1233 Luijizuri Ring Rd., Pudong District, Shanghai 200120, China Tel: +48-10-287-1151, Fax: +480-21-6887-7858 / -7898 Renesas Electronics Hong Kong Limited Duit 101-1613, 16/F, Tower 2, Grand Century Place, 193 Prince Edward Road West, Mongkok, Kowloon, Hong Kong Tel: +480-24175-9000, Fax: +480-24175-9670 Renesas Electronics Singapore Pte. Ltd. 1 harbourFront Avenue, #06-10, keppel Bay Tower, Singapore 098632 Tel: +68-6-137-0200, Fax: +685-278501 Renesas Electronics Malaysia Sch.Bhd Duit 906, Block B, Menara Amcorp, Amcorp Trade Centre, No. 18, Jin Persiaran Barat, 46050 Petaling Jaya, Selangor Darul Ehsan, Malaysia Tel: +68-6-3-7955-9330, Fax: +60-3-7955-9510